







Elevator

VPL500- Public Access

Comfortable, silent, elegant



VPL 500



- Only occupies the space strictly necessary to ensure the user's comfort and safety
- Various personalisation options
- Suitable for both indoor and outdoor installation
- Quick to install with no major building work required
- Reliable, and with a capacity of no less than 400 kg
- On-board telephone and infrared barriers on three sides walls ensuring a safe ride
- Premier Platform lifts quality guarantee



and a love of our work



VPL 500 meets the needs of two different types of user: on the one hand, public and private facilities in search of ways of overcoming architectural barriers through an installation that fits perfectly into its context; on the other hand, perfect for wheelchair users who require a vertical lift as the means of moving between floors, providing Part M compliance.

Versatile

The VPL500 lift gives added value to its setting, through simple tailor-made installations, both indoors and out. Available from two to five floors, it is an ideal system both for renovation projects and for new buildings: no masonry work required.



Comfortable and safe

Quiet and discreet, it can be used in complete comfort and Safety thanks to the state-of-the-art technical features that safeguard users in operation, with protected, user-friendly controls.

Experience

Premier Platform Lifts are market leaders, and have been designing and building tailor-made installations to improve quality of life for all access needs, both in the home and in public buildings for many years.



Customisable


The VPL500 lift is tailor-made not only in its functions but also in its personalised combinations; the colours and trims available enable the VPL500 to fit perfectly into any environment, whether a home or a public building.

COLOURS

CABIN WALLS

COLOUR SERIES







STAINLESS SERIES









GLASS SERIES





Transparent Smoked

COLOURS

CABIN PLATFORM




(standard)

■ RUBBER SERIES
■ SAFE STEP SERIES







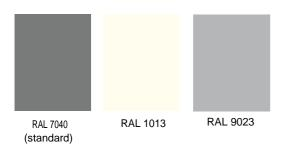


WOOD SERIES



(standard)

SUPPORTING STRUCTURES



VPL 500 offers you a hundred customisation options, starting from the walls of the cabin, available in different finishes and colours, through the platforms, in fine materials in a variety of shades. A wide choice of structure finishes are available to provide the best match with the surrounding colours and environment.

ACCESSORIES

Doors



Double hinged, in glass, for an elegant, stylish effect lightness at hand

enter the cabin.





Panoramic hollow veneered



Hollow veneered with vision panel



For "Single Touch" operation, choose the fully automatic stainless steel cabin door



Automatic telescopic doors

ACCESSORIES

Control panel



board control p

(standard)

- A) LCD Display with travel indicator
- B) Telephone speaker
- C) Dark blue backlit buttons with Braille
- D) I-Button, for electronic access control
- E) Alarm button

Handrail



Rich Series



Floor control panel (standard)

- A) LCD display with travel indicator
- B) Call button: green when lift is free, red when busy
- C) Loudspeaker
- D) I-button, for electronic access control

Cabin lighting



LED bar (standard)



Starry sky

VPL500 - Cabin Style Platform Lift The right choice, the choice of taste

The Public Access lift that increases convenience and prestige.

The VPL500 is intended for everyone who gives priority to their own wellbeing and that of their visitors. Comfortable and safe, it fits into any context, guaranteeing your premises a prestige installation that will increase its value

Convenient, effortless

Quiet and discreet, it is absolutely convenient even for transporting the shopping, child buggies, and any other heavy or bulky item from one floor to another within any building. With the VPL500, getting around the premises could not be easier

Customisable

You and your building deserve a lift which is tailored to suit you not only in its functions but also in its design and personalised finishes; the colours and trims available ensure your VPL500 is just as you want it, the perfect match for its context and your taste.

Reliable

The Premier Platform Lifts technology guarantees you a product at the state of the art from every point of view. The manufacturer's warranty allows you to cut servicing costs and enjoy all the benefits of quality construction.














The VPL500 lift has state of the art structures in terms of strength, versatility and design.

These structures can be customised with different types of glass panelling to suit installations of all kinds, with tailormade versions and installations even in particularly difficult contexts.

A Premier Platform outdoor lift

never requires invasive building works: installation is completed quickly and with great care, thanks to our network of skilled installers always up to date with the latest products and techniques.

TECHNICAL DATA

VPL500 by Premier Platform Lifts is an extremely versatile hydraulic lift:

- Customisable to the needs of the user and the building.
- Ideal both for renovation projects (easy to install in existing shafts) and in new installations, since special building works such as an extra room to house machinery, or a pit underneath the lift, are not required.
- ■ The pit required is truly negligible, since a recess just 12 cm deep is all that is needed.
- The lift runs on the standard voltage of 220/240 V and its power consumption is 1.8 kW
- Compliant with the UNI EN 81/41 standard / Certified to Machinery Directive EC 2006/42

VPL500	
(IN COMPLIANCE WITH THE UNI EN 81/41)	
Working load	Up to 400 Kg
Travel	9.25 m
Speed	0,15 m/sec
Pit	120 mm for masonry shaft; 140 mm for structure
Cabin "enclosed" with walls or infrared barriers	
"Simple Touch" calling to floor	
Arrival and departure with soft start/stop system	
Device for communication with outside of cabin	
Automatic safety levelling within	+/- 20 mm
Load-bearing roof	
Certified safety valve	
Electric locks with En 81-2 certification	UNI EN 81-2
Electrical system	
Power	1.8 Kw
Mains voltage	230V-Mono
Motor power supply voltage	230V
Auxiliary power supply voltage	24V

13 standard configurations of platforms

850x900 950x770 900x850 850x1250 1000x1250 1000x1400

1100x1400 1250x1000 1250x1250 1250x850 1400x1000 1400x1100

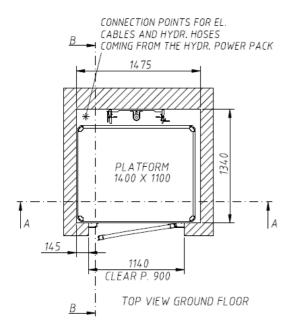
1400x1200

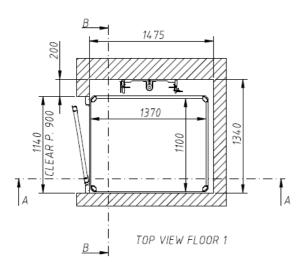
Data are guideline and not binding. Premier Platform Lifts reserves the right to make any changes it considers appropriate.

DIMENSIONS AND OVERALL SPACE REQUIREMENTS

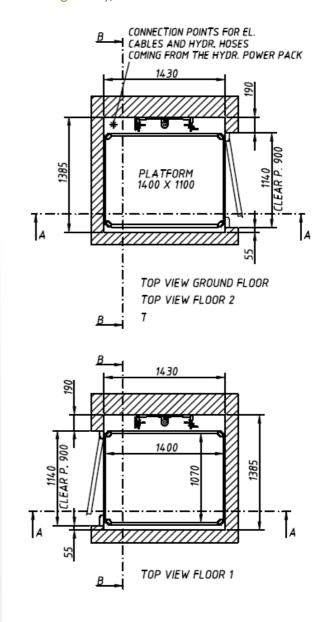
MASONRY SHAFT

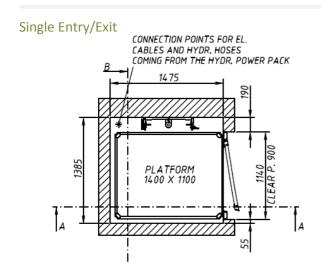
Adjacent Entry/Exit



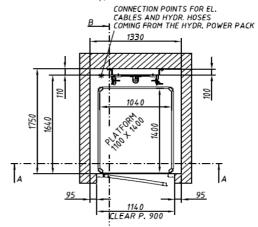


Through Entry/Exit



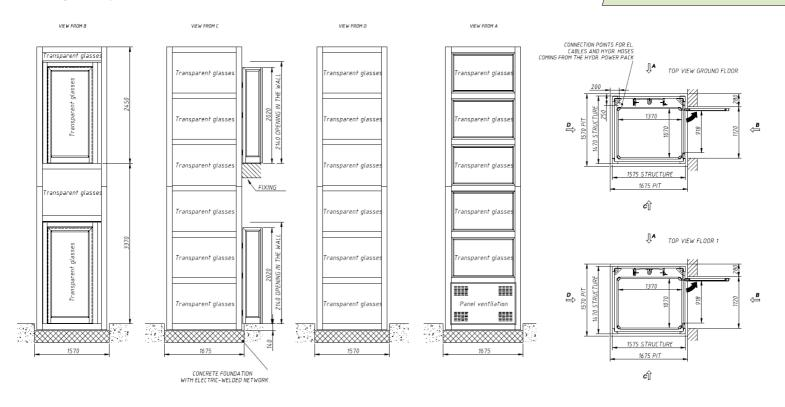






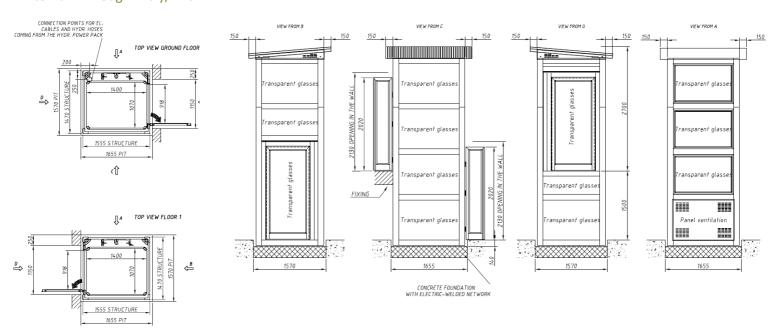
STRUCTURE

Single Entry/Exit



External - Through Entry/Exit

ιĵ





Premier Platform Lifts Limited 120 Bath Road, Harlington, Heathrow UB3 5AN

> Telephone: 0203 355 0523 Fax: 0203 411 6770

Web: www.premierplatformlifts.co.uk Email: info@premierplatformlifts.co.uk









Guaranteed product

The VPL500 elevator is guaranteed for 12 months from the date of consignment

PSP: at partners' service

Partner Support Program: a manufacturer exclusive for its partners, aiming to supply each of them, all over the world, with a series of personalised tools for developing their business and offering the end user a better and better service. This programme includes an introduction to the concepts of "accessibility", specific classroom training courses and training in the field for sales staff and engineers, analysis and assistance for the development of the most appropriate market strategies, and backup for the organisation of seminars (e.g. for architects, civil engineering firms, etc.) and for participation at trade fairs. Close cooperation with its partners guarantees Vimec constant improvement of its degree of knowledge of the various markets and thus of their varying needs in terms of accessibility, which translates into the design of suitable products. All oriented towards better management of customer relations, and the achievement of full customer satisfaction.